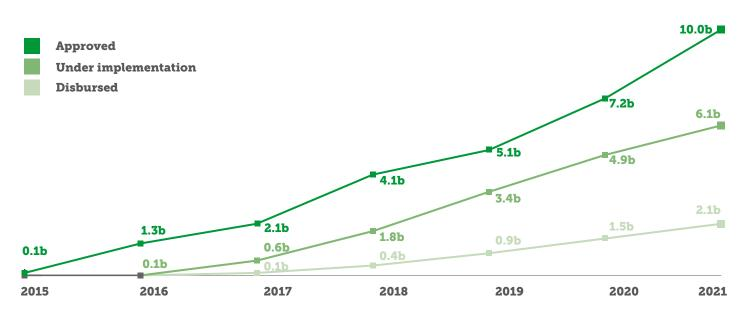




as of 7 October 2021

### PROJECT APPROVAL, IMPLEMENTATION AND DISBURSEMENT

Amount of GCF resources at the end of 2020 and projections for 2021 (in USD)



**PROJECT APPROVALS** 



USD 10.0b approved funding for projects



127 developing countries with approved projects



#### QUICKER DISBURSEMENT

from start of Funding Proposal review to first disbursement



28 months average in 2018



### **PROJECT IMPLEMENTATION**







# DISBURSEMENTS



**USD 2.1b** GCF funding disbursed for projects under implementation

QUICKER IMPLEMENTATION



in the average time between project approval and implementation (2015-2016 visà-vis 2020-2021 approval years)

79% reduction



#### 25 FAAs

signed immediately after GCF Board approval\*



#### USD 1.5b

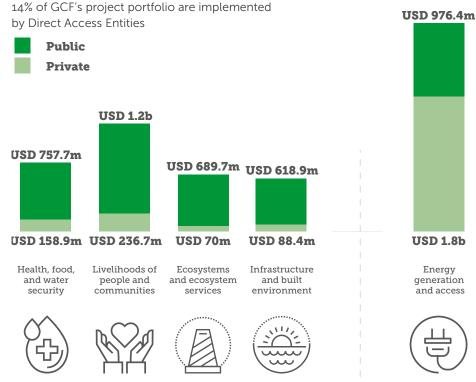
achieved disbursement target at the end of 2020 (represents a 65% increase relative to cumulative disbursement as of end of 2019)

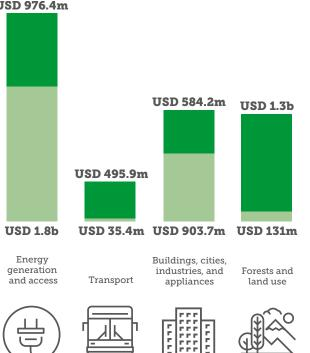


USD 2.2-2.5b target disbursement by the end of 2021

\*within one to seven days from Board approval to FAA effectiveness

### PROJECTS BY THEME AND KEY RESULT AREAS





### READINESS AND PREPARATORY SUPPORT PROGRAMME



## USD 359m

approved Readiness support

#### 140

developing countries with Readiness support initiatives

#### SHORTER APPROVAL TIMES



26% reduction



161 days

44 PPF

average total processing time for proposals submitted and approved in 2021 from 218 days in 2018

#### SIMPLIFIED APPROVAL PROCESS (SAP)



23

approved

## USD 208.2m

value of approved SAP projects (GCF financing) SAP projects



## 101 projects

in the SAP pipeline



# USD 922.3m

requested GCF funding for SAP projects in the pipeline

## **PROJECT PREPARATION FACILITY (PPF)**



# USD 27.5m

funding approved applications for PPF approved



#### **APPROVED PPF APPLICATIONS** SUPPORTING FUNDING PROPOSAL **DEVELOPMENT BY PRIORITY AREA**





SIDS



USD 20.7m disbursed for project preparation