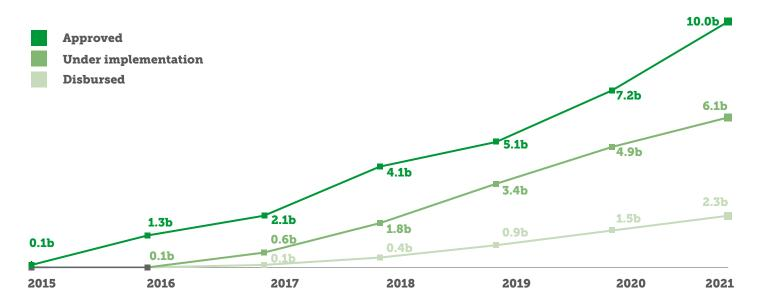
GCF AT A GLANCE PERFORMANCE METRICS



as of 19 May 2022

PROJECT APPROVAL, IMPLEMENTATION AND DISBURSEMENT

Amount of GCF resources as of the end of 2021 (in USD)



PROJECT APPROVALS

PROJECT IMPLEMENTATION

DISBURSEMENTS



USD 10.4b

approved funding for projects



128

developing countries with approved projects



USD 28.4b

co-financing



67%

projects under implementation



USD 6.95b of GCF funding



USD 2.58b

GCF funding disbursed for projects under implementation



from start of Funding Proposal review to first disbursement



26 months average in 2018



12 months average in 2021

QUICKER IMPLEMENTATION



80% reduction

in the average time between project approval and implementation (2015-2016 visà-vis 2020-2021 approval years)



28 FAAs

signed immediately after GCF Board approval*



USD 2.3b

achieved disbursement target at the end of 2020 (represents a 52% increase relative to cumulative disbursement as of end of 2020)



USD 3.4b

target disbursement by the end of 2022

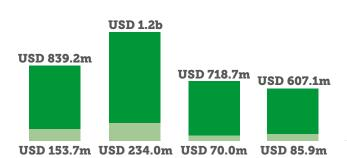
GCF AT A GLANCE | PERFORMANCE METRICS

^{*}within one to seven days from Board approval to FAA effectiveness

PROJECTS BY THEME AND KEY RESULT AREAS

12% of GCF's project portfolio are implemented by Direct Access Entities





Health, food, and water security Livelihoods of people and communities

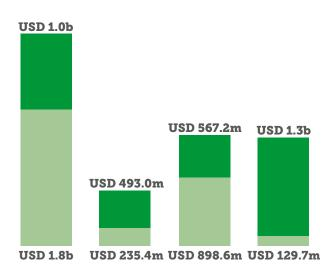
Ecosystems and ecosystem services Infrastructure and built environment











Energy generation and access

Transport

Buildings, cities, industries, and appliances

Forests and land use









READINESS AND PREPARATORY SUPPORT PROGRAMME



USD 417.72m

approved Readiness support



141

developing countries with Readiness support initiatives

SHORTER APPROVAL TIMES



12% reduction

between 2020-2021



177 days

average total processing time for proposals approved in 2020–2021

SIMPLIFIED APPROVAL PROCESS (SAP)



24

approved

SAP projects

USD 217.3m

value of approved SAP projects (GCF financing)



89 projects

in the SAP pipeline



USD 836m

requested GCF funding for SAP projects in the pipeline

PROJECT PREPARATION FACILITY (PPF)



51

USD 32.4m

PPF applications approved funding approved for PPF



APPROVED PPF APPLICATIONS SUPPORTING FUNDING PROPOSAL DEVELOPMENT BY PRIORITY AREA

Africa 28

LDCs

SIDS



USD 23.6m

disbursed for project preparation